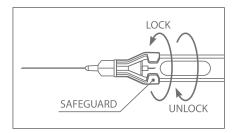
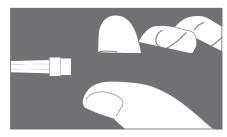
LeEject® Needle & Syringe Instructions





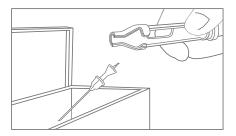
1. Twist off the protective cap.



2. Place the needle into the syringe and rotate the plastic Safeguard counter clockwise.



3. After use, remove cartridge and turn over Safeguard clockwise.



4. Position syringe and turn over so that needle falls into sharps container.